

## VISIX Pendant Mount Bracket Kit - BC10 or BC06

## **Mount Specifications**

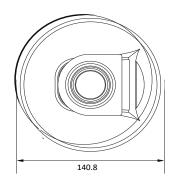
MaterialAluminumColorWhite

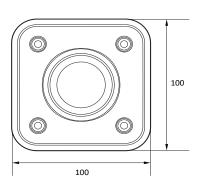
**Dimensions (Head)** 140.8mm x 91.5mm **Dimensions (Case)** 100mm x 44mm

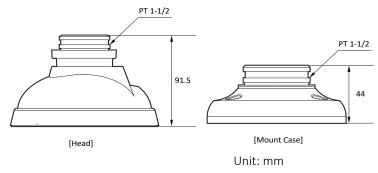
Weight (with Pole) ~700g



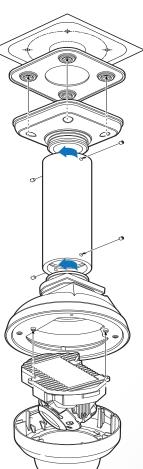
## **Dimensions**







## **Instructions**



- Using provided template sheet, make holes on the ceiling panel in the desired location.
- Attach the Bottom pad and the Mount case, and then use a screw to tighten the ceiling.
- 3 Turn the pole to the Mount case and the Head to engage.
  - After binding, secure with Set Screw. 

    ☑ Pole is purchased separately.
- 4 After the engagement is completed, use the mount screw to engage the camera and bracket.
- **5** Finally, insert the Dome Cover into the camera to complete it.

**3XLOGIC**